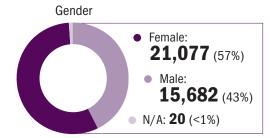



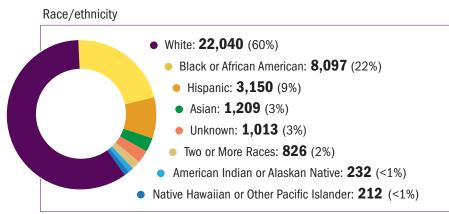
# **FAST FACTS**

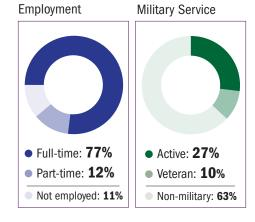
# SUMMER 2013 ENROLLMENT: 36,779

#### **DEMOGRAPHICS**







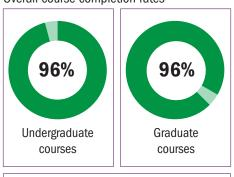


#### Enrollment

	Associate	Baccalaureate	Certificate	Master's	Baccalaureate-Master's	Post-Grad Certificate	Total
Business	1,067	1,729	14	673	N/A	N/A	3,483
Technology	913	2,593	5	178	N/A	12	3,701
Health Science	N/A	622	62	3	78	16	781
Liberal Arts	1,320	6,410	96	275	N/A	N/A	8,101
Nursing	17,950	1,850	N/A	512	388	13	20,713
Total:	21,250	13,204	177	1,641	466	41	36,799

### **COURSE ACTIVITY**

Overall course completion rates



20,265 students with 36,115 course registrations in 425 unique courses

# GRADUATES OF EXCELSIOR COLLEGE

Graduates in past fiscal year:

4,690

Graduates to date:

151,046

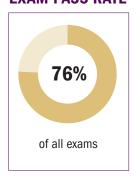
Largest programs:

- Associate in Science in Nursing
- Bachelor of Science in Liberal Studies

Average length of time to degree completion:

2.5 years

# **EXAM PASS RATE**



10,041 students completing 25,128 exams

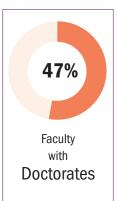
#### **FACULTY**

Number of instructional faculty:

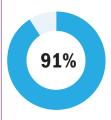
1,024

Number of Associate Degree Nursing's Clinical Examiner and Clinical Associate roles:

203

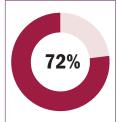


# STUDENT SATISFACTION

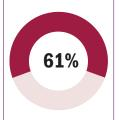


Satisfied or very satisfied per most recent PSOL (Priorities Survey for Online Learners) administration

# **GRADUATE EMPLOYMENT**



Employed in field per three-year alumni survey



Promoted since earning degree per three-year alumni survey

### **DEGREE PROGRAM ENROLLMENT**

Degree Program	Enrollment
Associate in Applied Science in Administrative/Management Studies	940
Associate in Science in Business	127
Bachelor of Science in Accounting (NYS CPA Track)	46
Bachelor of Professional Studies in Business & Management	636
Bachelor of Science in Business	1,047
Master of Business Administration	561
Bachelor of Science in Business/ Master of Business Administration	112
Associate in Applied Science in Technical Studies	765
Associate in Science in Nuclear Technology	42
Associate in Science in Technology	106
Bachelor of Science in Electrical Engineering Technology	362
Bachelor of Science in Information Technology	466
Bachelor of Science in Nuclear Engineering Technology	1,255
Bachelor of Professional Studies in Technology Management	240
Bachelor of Science in Technology	270
Master of Science in Cybersecurity	90

Degree Program	Enrollment
Bachelor of Science in Nuclear Engineering Technology/ Master of Business Administration	82
Bachelor of Science in Health Care Management	107
Bachelor of Science in Health Sciences	515
Bachelor of Science in Health Care Management/ Master of Business Administration	78
Associate in Arts in Liberal Arts	108
Associate in Science in Liberal Arts	1,212
Bachelor of Arts in Liberal Arts*	399
Bachelor of Science in Liberal Arts*	6,011
Master of Arts in Liberal Studies	173
Master of Science in Criminal Justice	102
Associate in Applied Science in Nursing	3,236
Associate in Science in Nursing	14,714
RN to Bachelor of Science in Nursing	1,850
RN to Master of Science in Nursing	388
Master of Science in Nursing	512
	I

<sup>\*</sup>majors available in History, Humanities, Social Sciences, Sociology, Psychology, Military Studies, Natural Sciences, and Criminal Justice

